

Production Period Layers H&N-GBAcademy 15.10.2024 Utrecht

Leon Schouren Key account manager Europe & Global technical service schouren@hn-int.com

Make a plan before transfer

Determine the strategic road with: Advisors from the hatchery, feed suppliers, Veterinarian and other involved parties!





Make a plan before transfer!!

- Age? (Bodyweight, uniformity)
- Is the vaccination program ready?
- What type of feed we use in start production?
- Light? (Hours, dimming program and LUX in rearing)
- Close the PULLETS inside the system?





Make a plan before transfer

- > When rearing and production is not in Scandinavian, production can 't start
- before 17 weeks of age! STRESS
- > Transfer before 17 weeks is possible, but be aware that we treat them as
- pullets! STRESS
- > NO hybrid or Layer feed on early age! STRESS
- > NO lightstimulation in Hours/Intensity before 17 weeks! STRESS
- When you need to lock-up the pullets, then not for long! (Max 1 week)
- STRESS





Feed Management





Remember!

Feeding management

- In rearing period (age of 3-4 weeks)
- Start to empty the feeders first one or two times a week. (Keep an eye on behaviour of the flock)
- From 6 weeks of age, we let them eat the feeders till low level, ones every day.


Continue this also after transfer to production!





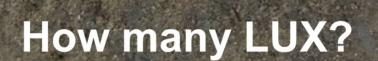
FEED MANAGEMENT



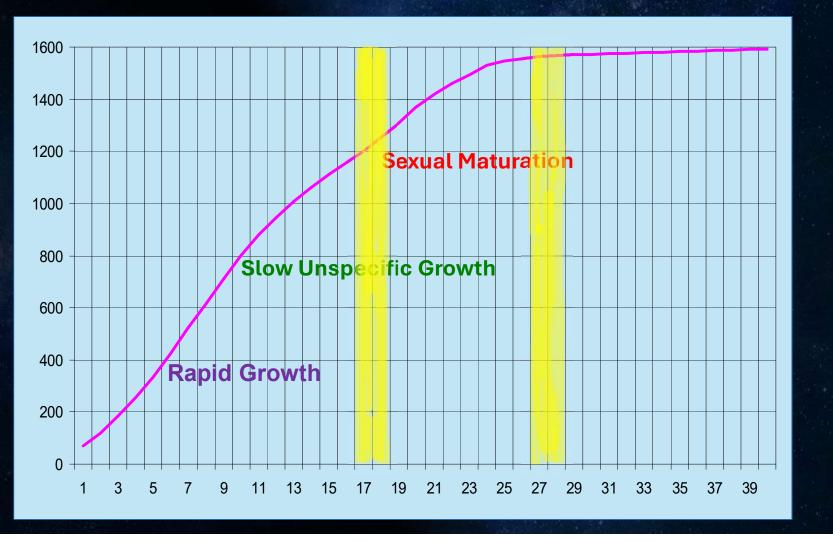




Measure number of LUX, avoid bright light spots (feather pecking) avoid dark spots (floor-eggs)



Body Development during production







Thank you for your attention



H&N International – Making your success the center of our universe



Follow us on LinkedIn H&N International GmbH



Find out more about KAI farming assistants