

Feedmanagment PS/Layers

Leon Schouren
Global Technical Service
schouren@hn-int.com

What is the reason to have good feed management?

- 1. Target to feed ALL the birds the same quantity, and in this quantity the COMPLEET balanced feed.
- 2. To restrict feed
- 3. To keep the feeders full all day long

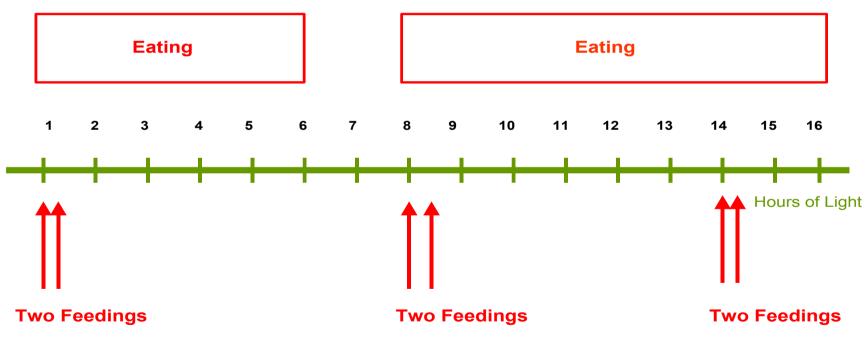
1
2
3



Feedmanagment

Stack Feeding

(Example for Cage Housing with 3 Feeding Periods)





Feedmanagment (Old story!!)

Why do we need to train our ps/layers to empty the feeders ones a day:

- ➤ Prepare the birds for the big step in feedintake in start production.
- > Feeding in hot climat area's
- > Reduce select feedintake



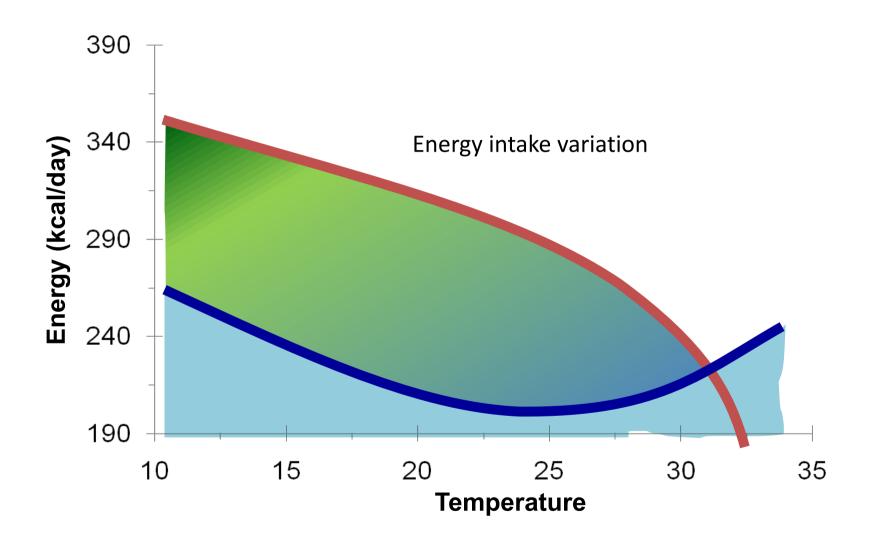
Feed management

Prepare the birds for higher feedintake

- ➤ We ask from our ps/layers to increase feedintake with a big step from the age of 16 weeks.
- ➤ Means from 60-70 grams at 16 weeks, to 115 grams in start of production.
- Change feed from rearing to production (Other feed, feedcompany, structure..)

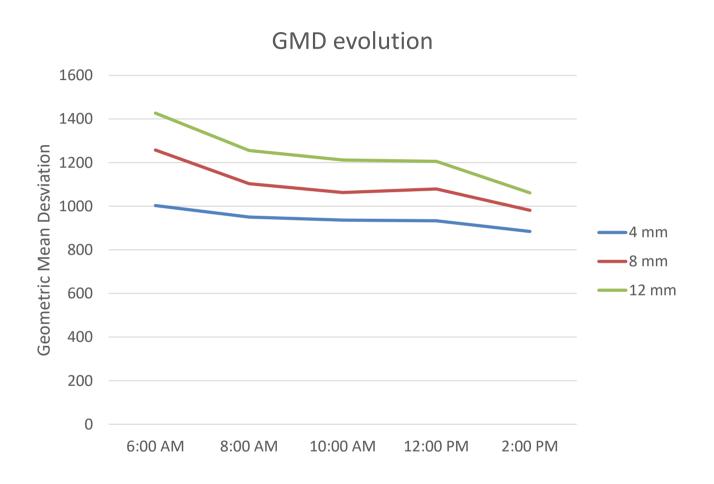


Effect of the temperature (Hot-Climat)





Hens like big particles!!!





Hens like big particles





Hens like big particles







Does it work in ps/commercial rearing/layer

farms, long feed chains &

high stocking densities?













Free Range/Organic

- ➤ What are the birds eating and drinking outside the barn? (Free-Range/Organic)
- Can we give the birds the complete breakfast before we let them out of the barn?
- ➤ Governments, retailers, animale welfare organisations limit the time inside the Barn Can we give our layers a good breakfast?

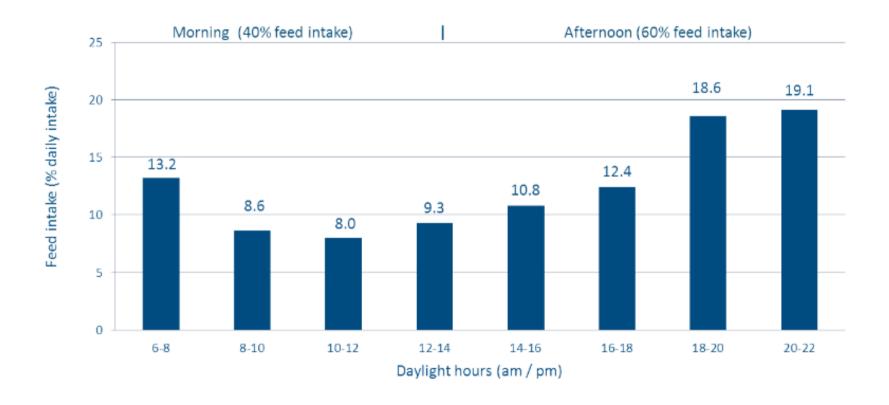



How many feed a layer is eating in the second part of the day?

1.60%	1
2.40%	2
3.70%	3



How the birds eat during the day











Feed structure



- > I don't like hard pallets ...
- > I don't like hard and scharp granulate
- ➤ I don't like fine powder mashfeed
- ➤ I like courser homogeneous mashfeed





FEED STRUCTURE

Homogenous mash feed structure → the basis for good & even feed and nutrient intake







What are they going to eat?





FEED STRUCTURE

Coarse crumbled feed, sold as starter feed!



Source: R. Pottgüter



What are they NOT going to eat?





Do we preferred a slow running feedchain?

1.Yes	1
2.No	2



Use the right feedingsystem

- Invest in feedchains
- Invest in fast speed feedchain. (>18 M/Min)
- Invest in flat bottom silos. (Structure feed!!)
- Invest in big transport augers or big feedhoppers



Use the right feedingsystem





When do we start with feedmanagment

- ➤ Best time is in rearing on a age of 3-4 weeks
- Start to empty the feeders first one or two times a week.
- Keep an eye on behaviour of the flock
- After one week we let them empty the feeders every day.
- Continue this after transfer to production



Empty the feeders ones a day!!





How long we want the have a empty feeder?

1.30Min	1
2.60Min	2
3. 1 Min	3



Empty the feeders ones a day!!





Where to look at!

Litter

> Federcover


➤ Section

> Behaviour

Bodyweight





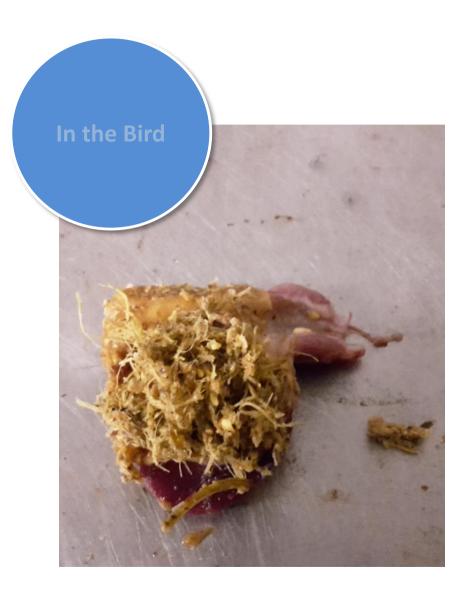














INTERNATIONAL







Were and when to check bodyweight!!









- ➤ Do we need to use Alfalfa?
- For what reason we need to use Alfalfa?
- When do we need to use Alfalfa?



- > We don't use alfalfa to feed our birds!!!
- ➤ We use alfalfa to give us some extra eyes to see if everything is in good balans.
- ➤ When birds don't take alfalfa, they are in good balance.....
- ➤ Advise to use it in most stressfull period!!
- ➤In rearing 3-10 weeks
- ➤In production 17-25 weeks







To Do!

- From week 4 in rearing start to train the chicks to empty to feeding troughs 2-3 times a week.
- Look at the behaviour of the chicks during this training (especially in cage free)
- From week 5 empty the feeding troughs every day.
- Continue this training after transfer in production!!!



Stack Feeding

(Example for Cage Housing with 3 Feeding Periods)





To-Do

- Good feed and feed management
- ➤ Observe the birds and they will "tell you"
- Rearing is the key to success



An excellent manager will still be able to perform with acceptable results although the circumstances are not perfect

but...

A manager with poor skills will be able to,

even in a situation with the best circumstances, spoil the birds (& the results)!!!



Questions????



